GB-ER series

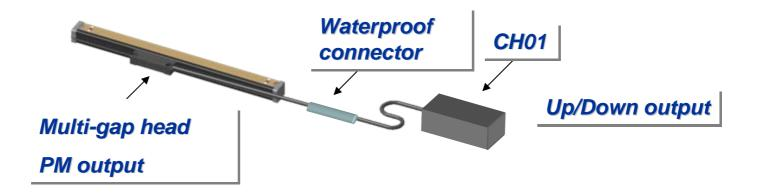


Direct connection to LH70/71 series

Product comparison

GB-A series

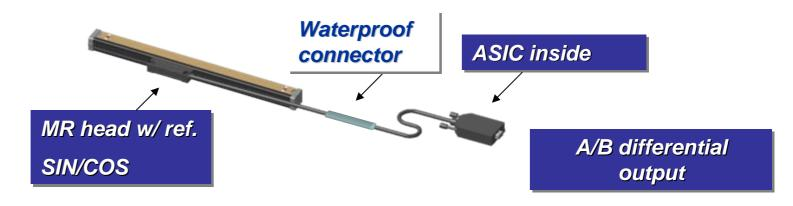
Cable length: 3m, 5m, 10m



GB-ER series

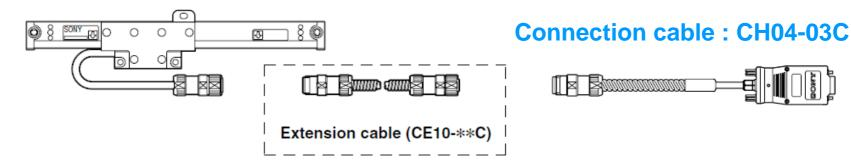
Cable length: Standard 3m only,

Extension cable 2m, 7m

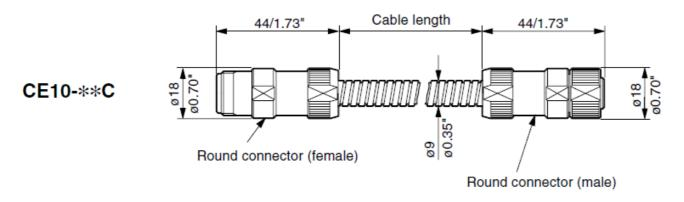


System configuration

Scale unit: SR138R series



Extension cable: CE10 series



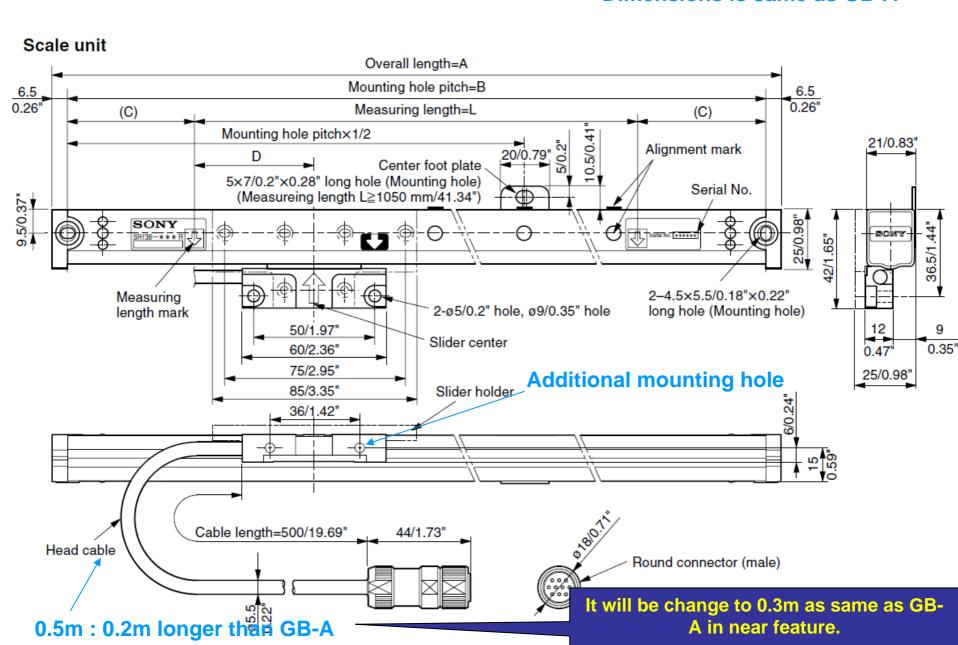
Unit: mm/inch

Model	Cable length
CE10-01C	1 m/3.2 ft
CE10-03C	3 m/9.8 ft
CE10-05C	5 m/16.4 ft
CE10-10C	10 m/32.8 ft

SMSJ will prepare 2m and 7m.

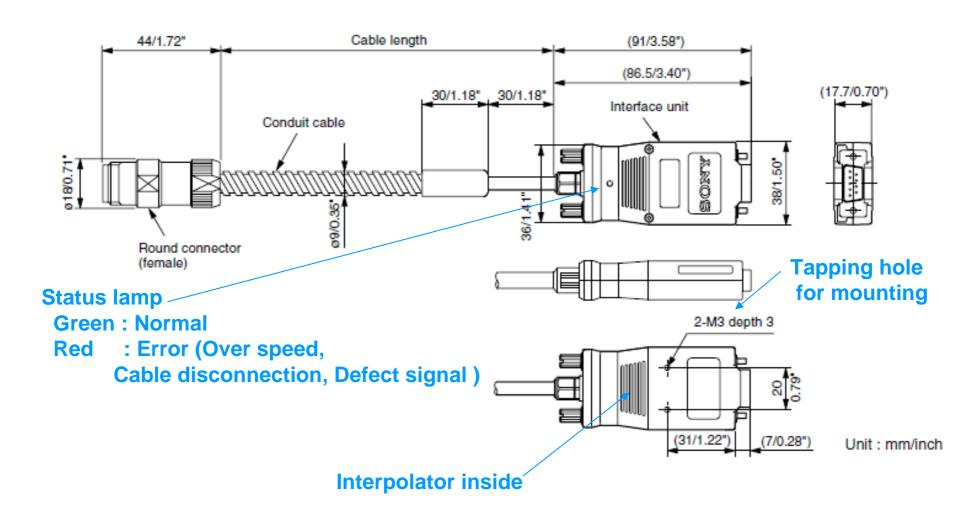
SR138R series

Dimensions is same as GB-A



CH04 Series

Connection cable (CH04 : included only with the GB-ER series)



Product specification comparison (Difference between GB-A and GB-ER)

Item	GB-A	GB-ER	Note
Output signal	Up/down single-end TTL	A/B/Z TTL Line driver	Added on reference point.
Output connector (CH cable)	SONY Original I/F box (CH01 cable)	I/F unit with D-sub 9 pin (CH04 cable)	
Output connector (From head cable)	JAE Circular waterproof type Male N JB1DB 10PL2	JAE Circular waterproof type Male N JB1DB 10PL2	Same connector but No compatible signal
Mounting pattern of the Head	Two sides (Top and Bottom)	Three sides (Top, Bottom and Side)	
Cable output direction change	Yes (It is changeable by customer.)	No (Another side direction is available as special model)	Inside of the head is glued in order to against coolant or water.
Included cable	(CH01 series) ML:50 to 850 : 3m ML: 950 to 1850 : 5m ML:2050,2200 : 10m	(CH04 series) ML:50 to 2200 :3m	Use extension cable for long scale Model name :CE10.
Cable combination	Necessary	Necessary	
Head cable length	0.3m	0.5m	
Reference point	No	Yes (Center one point)	Can be ordered any one position as special model.
Display	LH51, LH52	LH70,LH71	Direct connect to
Power consumption	No general information	200mA(120ohm termination)	
Power supply	No general information(+5V, -5V)	+5V ±5%	

*Other specifications are same as GB-A scale.

General specifications

Item	GB-005ER to 020ER	GB-025ER to 085ER	GB-095ER to 185ER	GB-205ER to 220ER	
Measuring length : ML (mm)	50,100,150,200	250,300,350,400,450,500 ,550,600,650,750,850	2050,2200		
Overall length (mm)	ML+104		ML+120		
Max. travel length (mm)	ML+14		ML+30		
Center foot plate		No : ML=50 to 950 / Yes :	ML=1050 to 2200		
Accuracy (at 20°C) (µm)		5+5ML/100	0		
Resolution (µm)		0.5			
Min. phase difference (ns)		200			
Reference point		One center location in me	easuring length		
Mounting parallelism (mm)	±0.1				
Thermal expansion coefficient(/ °C)	$(11 \pm 1) \times 10^{-6}$				
Operation temperature (°C)	0 to 40				
Storage temperature (°C)	-10 to 50				
Cable length (m)	SR138R Head cable : 0.5 CH04 Standard : 3 (Can be extend up to 30 / Extension cable : CE10)				
IP glade	IP65 (Scale part) / IP30 (Interface unit part)				
Output signal	A/B/Z Differential line driver (DS34C87)				
Power supply	DC +5 ±5%				
Output connector	D-sub 9 pin male (Inch screw for fixing)				
Max. response speed (m/min)	60 (Scale signal and Reference point signal)				
Power consumption (mA)	Max. 200 (at 120 ohm termination)				
Inrush current (A)					

Technical item comparison

Item	GB-A	GB-ER	Note
Scale	Rod type scale Ø 2mm 200µm signal pitch Clamp: Spherical surface	Rod type scale Ø 2mm 200µm signal pitch.	Same material using. Detection principle is same as SD608-RA.
Head	Multi-gap head	MR elements (Incremental and Reference point)	
Reference point	None	On the scale rod	
Inside Slider	PWB for cable connection	Analog circuit inside	
Interpolation circuit	Analog circuit (PM signal) With interpolation IC	Analog circuit (SIN/COS) with interpolation ASIC	Interface box of the cable end
Cable	PVC 6 wire	PVC 10 wire	GB-ER : 10 wire cable
Head cable length	0.3m	0.5m	

Connection Cables with LH50 series

Scale	Head/Cable	Adapter	DRO
GB-A	Accessory		1234865 2 * * * *
	(CH01 is included.)		-50000 = 500
SR128	CH01-※※C		CONT. O CERTIFICATION
CD407			LH51
SR127			LH52
SR-801	CE07-※※C	SZ51-MS01	LH54-3
			LY51
MSS-101		SZ51-MS01 Sury Precision Sicherhalogy fro.	LY52
SR118	CE05-XXC	0	
SL110	PL20B-X		
SL130			
SJ700	1		

Connection Cables with LH70 series

Scale	Head/Cable	Adapter	DRO
GB-ER	Accessory (CH04 is included.)		123456 -5000 10000
SR138	CH04-※※C		LH70
SR127 → Discontinue			LH70 LH71
SR-801	CE07-※※C	SZ51-MS01 SZ70-1	LY71
MSS-101		3270-1	LY72
SR118	CE05-※※C		
SL110	PL20B-※	SZ70-1	
SL130			2077 7 8
SJ700	1		SZ70-1

Connection Cables with LH70 series

Scale	Head/Cable	Adapter	DRO
GB-A	Accessory	SZ70-1	123456 •
SR128	CH01-※※C		10,000
SR127			LH70 LH71
SR-801	CE07-※※C	SZ51-MS01	
MSS-101		SZ70-1	LY71 LY72
SR118	CE05-※※C		
SL110	PL20B-※	SZ70-1	
SL130			
SJ700	•		SZ70-1

Connection Cables with LH50 series

Scale	Head/Cable		Adapter	DRO
GB-ER	Accessory	Not dec	SZ** ided yet	1234565 1 2 2 2 2 2 2 2 2 2 2 2 2 2 2 2 2 2 2 2
SR138	CH04-※※C	Not dec	laca yet	100000
SR127	CH01-※※C			LH51 LH52
SR-801	CE07-※※C		SZ51-MS01	LH54-3
MSS-101				LY51 LY52
SR118	CE05-※※C			
SL110	PL20B-※			SZ51-AB01 Bory Periodor Sachnology Inc.
SL130				SZ51-AB01
SJ700				SZ31-ABUT